Learning Together













- DATA COLLABORATION
- ASPIRE UPDATES
- **MSQC UPDATES**







Your comments/ feedback



Text MSQC2017 To 22333







Integration of ASPIRE and MSQC Data

- 1. Opioid Management
- 2. Fluid Balance
- 3. Glucose Management
- 4. Surgical Site Infections
- 5. Patient Reported Outcomes

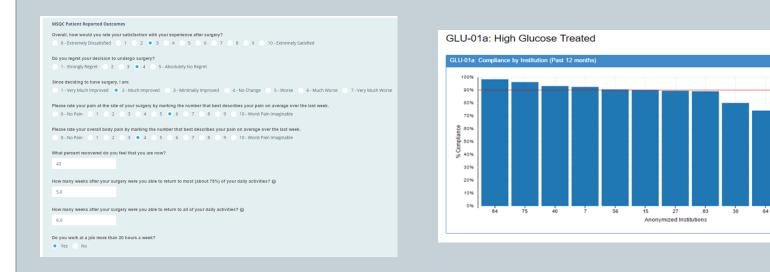








Current State



ORIGINAL ARTICLE

Population-based Assessment of Intraoperative Fluid Administration Practices Across Three Surgical Specialties

Scott E. Regenbogen, MD, MPH,*[‡][§] Nirav J. Shah, MD,[†] Stacey D. Collins, MA,[§] Samantha Hendren, MD, MPH,^{*}[‡][§] Michael J. Englesbe, MD,^{*}[§] and Darrell A. Campbell Jr, MD[§]



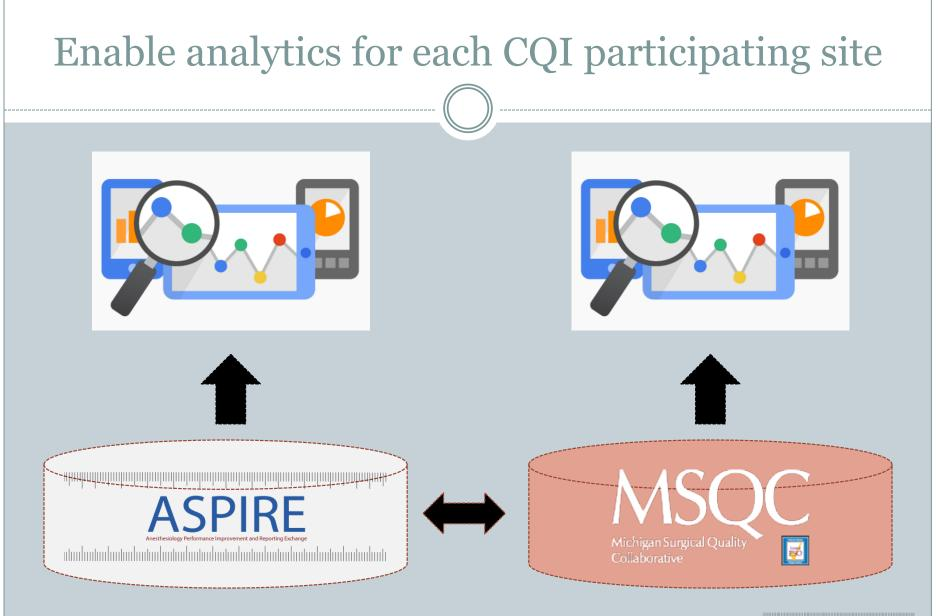




48

82

*



MSQC Michigan Surgical Quality





ASPIRE Updates







Upcoming Events

Friday, July 21, 2017

ASPIRE Meeting Lansing Community College Lansing, MI

Friday, October 20, 2017

MPOG/ASPIRE Retreat

Boston, Massachusetts







Call for QI Stories

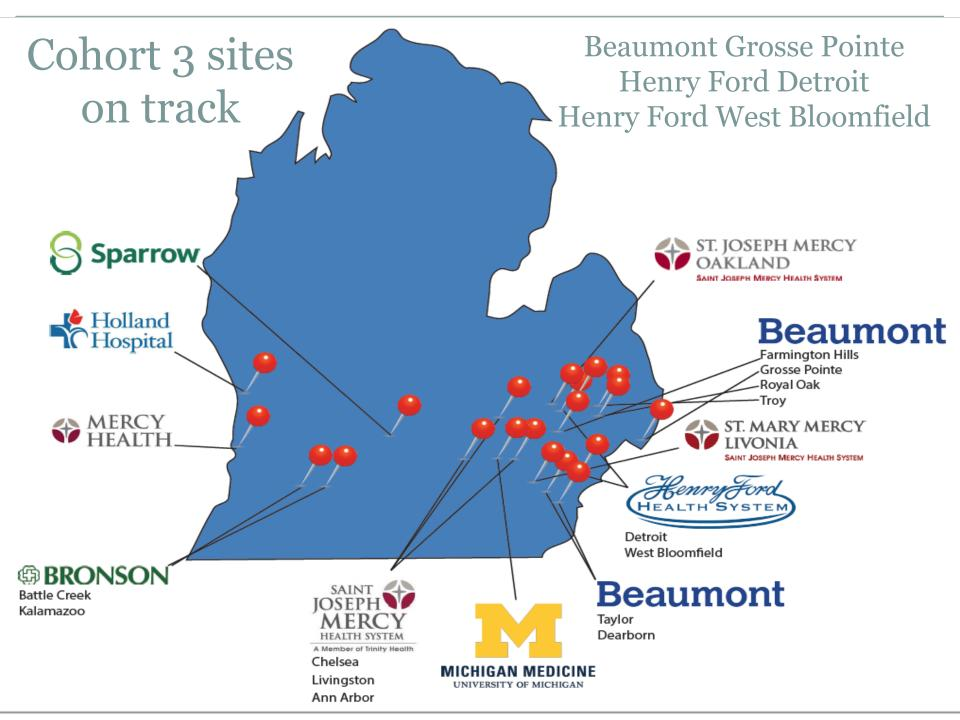
- Share your QI successes/ lessons learned with other sites
- Generate ideas for new projects

X Problem X Opportuni

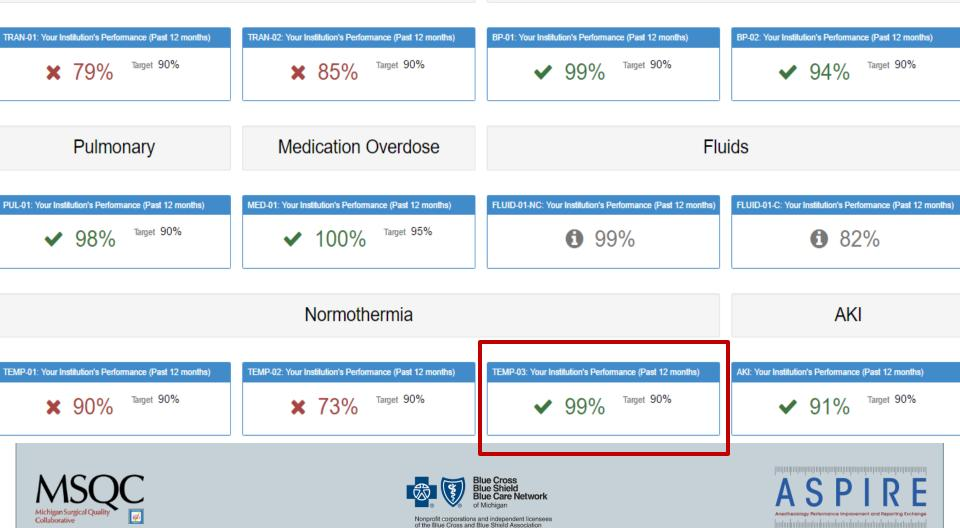








New Measure: Temp 03 (MIPS 424) Transfusion Management Blood Pressure



New Measure: Temp 03 (MIPS 424)

TEMP-03: Compliance by Institution (past 12 months)









*

Updated Provider Feedback e-mail

ASPIRE

Anesthesiology Performance Improvement and Reporting Exchange

- hunteralandan tandan tan hunteralan tan hunteralan tan hunteralan tan hunteralan tan hunterala

Hello John Doe,

Below is your ASPIRE report for **2/1/2017** to **2/28/2017**. For a case-by-case breakdown of cases that fail a particular measure, click on the graph's label and you will be taken to our reporting website (ASPIRE login required).

If you have any questions or feedback please send them to <u>anes-aspire@med.umich.edu</u>. Thank you for your participation in ASPIRE.

Sincerely, The ASPIRE Team

Collaborativa

Your Performance vs All Other Attendings 2/1/2017 to 2/28/2017

| | <u>NMB-01: Train of</u> Four Taken | You, 83.3% (10 / 12), Previous month: 100.0% | |
|--|--|---|--------|
| | | All Other Attendings, 96.3% (1713 / 1778), Previous month: 95 | 5.6% |
| | | | |
| | <u>NMB-02:</u> <u>Reversal</u> <u>Administered</u> | You, 100.0% (12 / 12), Previous month: | 100.0% |
| | | All Other Attendings, 99.2% (1753 / 1768), Previous month: | 99.5% |
| | | | |
| | <u>PUL-01: Low</u> Tidal Volume | You, 100.0% (5 / 5), Previous month: | 100.0% |
| | | All Other Attendings, 98.5% (1218 / 1236), Previous month: | 98.3% |
| | | | |
| | BP-01: Low MAP Prevention | You, 100.0% (32 / 32), Previous month: | 100.0% |
| | | All Other Attendings, 98.8% (5391 / 5457), Previous month: | 98.8% |
| | | | |

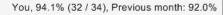
Frequently Asked Questions

Why am I receiving this?

How were these measures chosen?

How are these measures defined?

Does anyone else have access to these results?



All Other Attendings, 94.0% (6374 / 6781), Previous month: 92.9%

You, 100.0% (21 / 21), Previous month: 100.0%

All Other Attendings, 99.8% (4764 / 4775), Previous month: 99.7%

You, 100.0% (8 / 8), Previous month: 100.0%

All Other Attendings, 99.7% (2102 / 2108), Previous month: 99.6%

You, 100.0% (34 / 34), Previous month: 100.0%

All Other Attendings, 99.2% (6789 / 6846), Previous month: 99.1%

You, 100.0% (7 / 7), Previous month: 100.0%

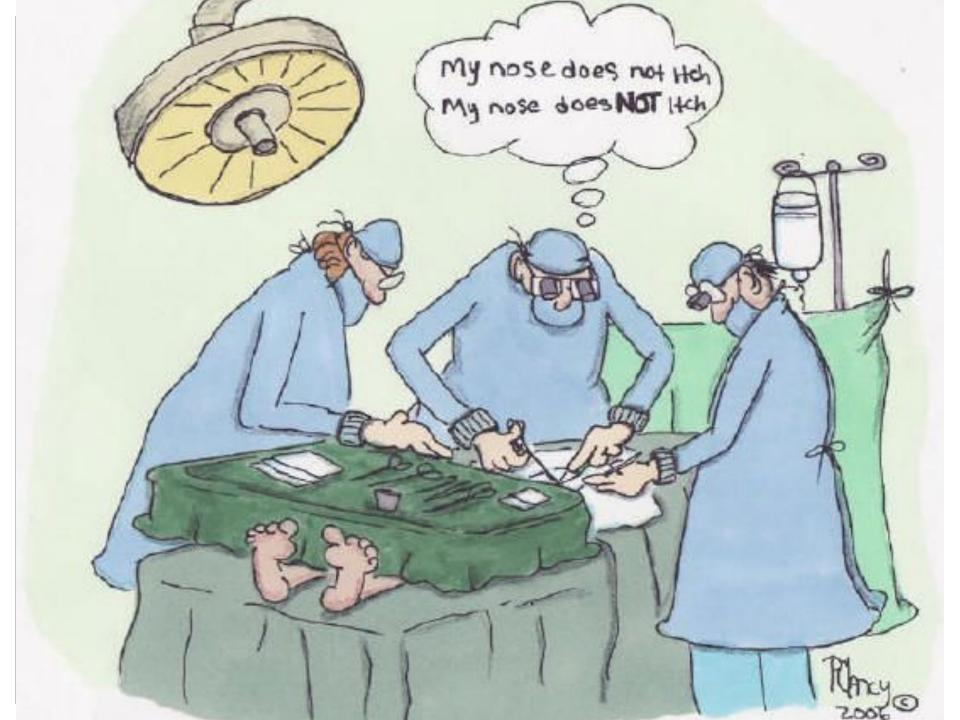
All Other Attendings, 90.5% (1368 / 1512), Previous month: 92.4%


You, 100.0% (7 / 7), Previous month: 93.9%

All Other Attendings, 90.8% (2568 / 2828), Previous month: 90.4%

asures are not displayed since they were not encountered during this time period: a, TRAN-01, TRAN-02, FLUID-01-C

enotes that the difference between your performance and everyone else's was icant.











MSQC Updates







SCQR Meeting July 14, 2017

KELLOGG CONFERENCE CENTER, EAST LANSING, MI

KATHERINE ROWELL, MS, MHA

• EFFECTIVE COMMUNICATION WITH YOUR DATA

• HANDS ON – USING YOUR DATA

BRING A LAPTOP







2017 MSQC Annual Conference

Registration opens week of May 8



Boyne Mountain Resort • Boyne Falls, Michigan October 4-6, 2017

OCTOBER 4-6 · 2017



Boyne Mountain Resort · Boyne Falls, Michigan















MSQC Conference - Shark Tank

Got an innovative idea to improve surgical care? Throw it to the sharks!

THE MSQC SURGICAL SHARK TANK COMPETITION

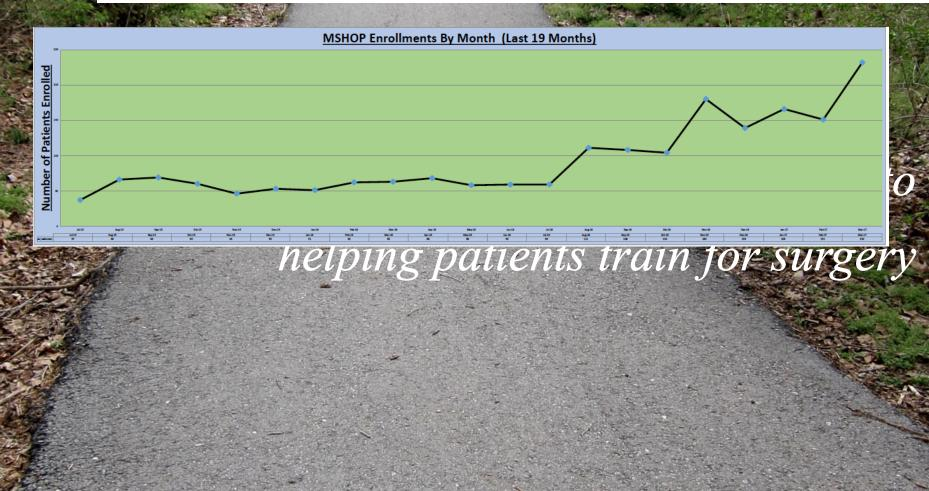
www.msqc.org/conference







Michigan Surgical & Health Optimization Program

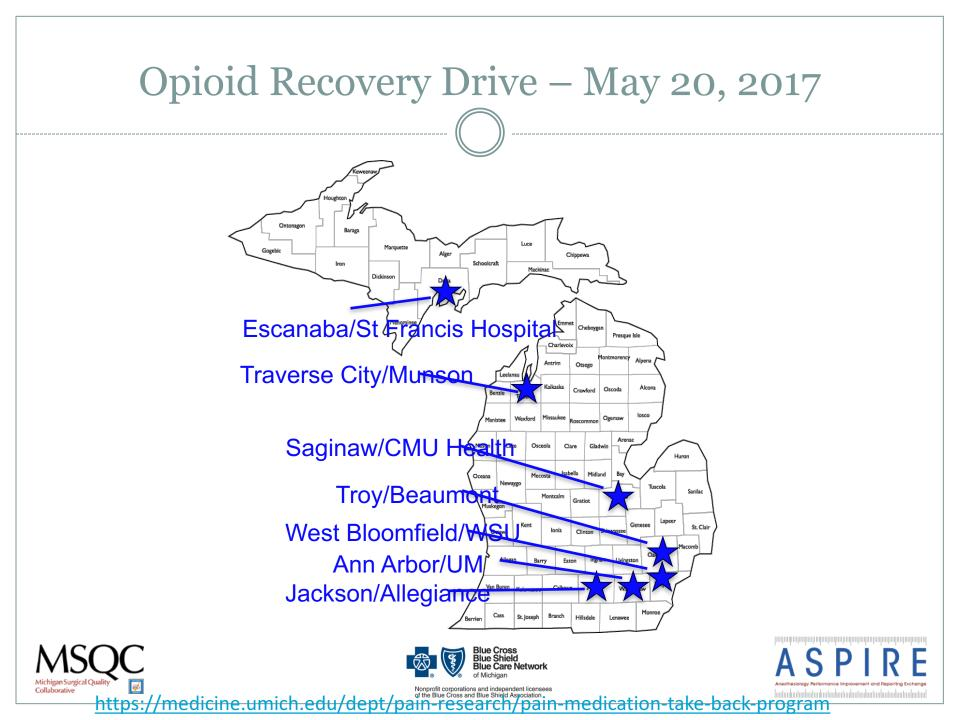


OPEN/ Opioid Prescribing Engagement Network

engaging patients, educating providers, protecting communities









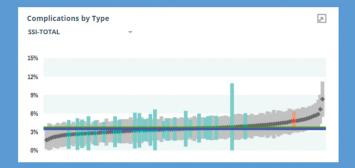






MSQC Surgeon-Specific Reports

If this were your performance, wouldn't you want to know?



Enroll in Surgeon-Specific Reports to see your rates.

www.msqc.org/surgeon-specific-reports







MSQC Surgeon Video Review Project

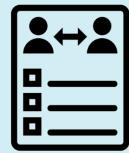
MSQC Surgical Video Coaching Project



Video-record your laparoscopic colectomy



Upload your video to be edited and prepared for review



Evaluate your peers' videos & your peers will evaluate yours

msqc.org/surgeon-video-coaching







Patient Reported Outcomes Pilot

Thank you to our 19 pilot site participants!

| Bronson Battle Creek Hospital | Munson HealthCare Grayling Hospital |
|-------------------------------------|-------------------------------------|
| Covenant HealthCare | Munson Medical Center |
| Genesys Regional Medical Center | ProMedica Bixby Hospital |
| Henry Ford Allegiance Health | ProMedica Monroe Regional Hospital |
| Henry Ford West Bloomfield Hospital | St. John Providence |
| Hurley Medical Center | St. Joseph Mercy Ann Arbor |
| Lakeland HealthCare | St. Joseph Mercy Chelsea |
| McLaren – Lapeer Region | St. Joseph Mercy Livingston |
| Mercy Health Saint Mary's | St. Joseph Mercy Oakland |
| | St. Mary's of Michigan |



