

## MOCA® Part IV Attestation Guide

For questions or comments, please contact:

Multicenter Perioperative Outcomes Group MPOG-quality@med.umich.edu

## MOCA® Part IV Attestation Guide

## **MOCA® Part IV Provider Feedback Program**

Eligible providers enrolled in the MOCA® Part IV MPOG Provider Feedback program can attest to reviewing their failed cases in order to earn MOCA® Part IV credit. Through the MPOG Quality emails, providers can click on a MOCA® link that will direct them to the attestation page. Each month, providers must attest to reviewing the auto-populated failed cases for each of their selected MOCA® measures. To earn the full five (5) points per measure, providers review and attest to 12 feedback emails and show improvement or maintain performance above threshold for each measure. A maximum of 25 points can be earned upon completion of one 12-month period. MPOG will communicate the number of points received as well as final scores to the individual before attesting to the American Board of Anesthesiology (ABA) on the provider's behalf.

For more information on MOCA® Part IV, please visit the MOCA page on the MPOG website <a href="https://mpog.org/quality/moca/">https://mpog.org/quality/moca/</a> or Click here for enrollment

## **Getting Started**

1. Begin the MOCA® Attestation process by clicking the link in the upper right hand corner your MPOG Provider Feedback Email:



Claim MOCA® Credit

Hello John Doe,

Below is your new MPOG Quality performance report. For a case-by-case breakdown of each measure's result, click on the graph's label and you will be taken to our reporting website (login required).

If you have any questions, please read our <u>FAQ</u> or send them to <u>QIChampion@mpog.org</u>. Thank you for your participation in MPOG Quality.

Sincerely, The MPOG Team

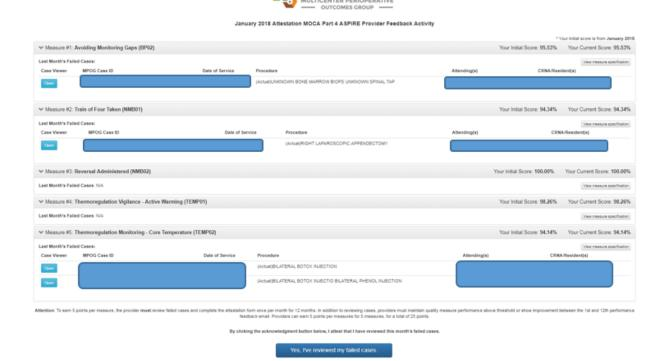
> Your Performance vs All Other Attendings 12/1/2017 to 12/31/2017

2. After being directed to the MPOG/ASPIRE Login page, enter your User Name and Password:



Powered By

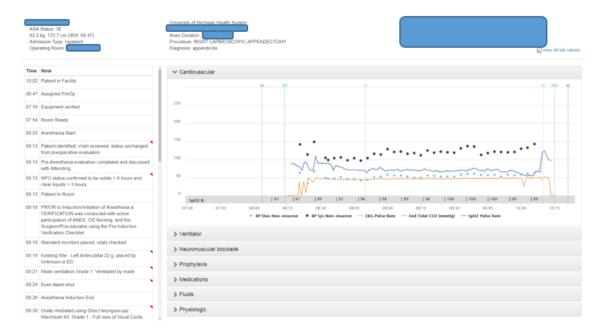
3. Once you have logged into MPOG, you will be directed to your personal Attestation MOCA® Part IV ASPIRE Provider Feedback Activity. From here, you can review the auto-populated failed cases for each selected measure for a specific month. The MPOG Quality Measures you selected for MOCA® credit will display similar to the image below:



4. To open the case(s) listed under each measure, click the **Open** button to view case details. You will also notice your performance measurement for the selected measure in the top right corner for each measure.



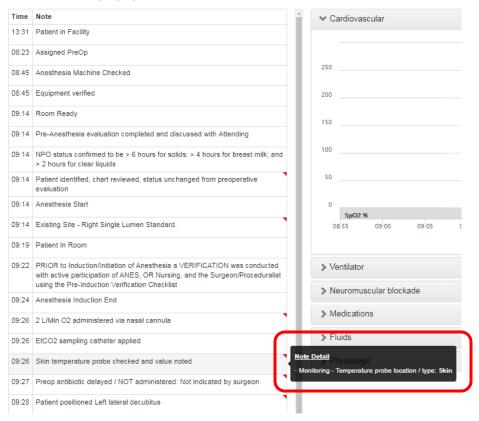
5. You will be directed to MPOG Case Viewer, which allows you to further investigate case specific details.



6. By clicking on the arrow to the left of the following terms (**Cardiovascular, Ventilator, Neuromuscular blockade, Prophylaxis, Medications, and Fluids**), you can view additional timed details associated with each term, such as dosages, settings, measurements, vital signs, etc. for each variable.

4.1   3.9   5.8   4.1   4 12   12   12   15 98   100   100   100   99 75   70   67   73   71 38   37.9   37.8   37.8		3:00 08:15 AS PIR		08:30	0	08:45		09:00 0		09:30		09:45	10:0
12   12   12   15   15   15   15   15	k inspiratory pressure	0	2	20	13	13	18	19	20	20	13	17	14
98   100   100   100   99 75   70   67   73   71 38   37.9   37.9   37.8   37.8	itive End Expiratory	-0.1	-0.1	2.6	4.1	3.9	4.2	3.9	4.1	3.9	5.8	4.1	4
75   70   67   73   71 38   37.9   37.9   37.8   37.8	piratory Rate Actual	0	0	18	12	12	12	12	12	12	12	12	15
75   70   67   73   71 38   37.9   37.9   37.8   37.8	oflurane Exp %		0	2.7	1.1								
75   70   67   73   71 38   37.9   37.9   37.8   37.8	oflurane Insp %		0	4.6	1.2								
38   37.9   37.9   37.8   37.8	2 %	97	97	99	97	96	98	99	98	100	100	100	99
	2 Pulse Rate	89	87	110	83	71	75	69	75	70	67	73	71
22   32   33   32   32	ıp 1–Unspecified Site				38	37.9	37.8	37.9	38	37.9	37.9	37.8	37.8
	gen Insp %	21	21	93	25	21	22	21	22	32	33	32	32
502   490   339   514   502	al Volume actual	107	107	331	512	487	491	493	502	490	339	514	502
						487				490	339	,	4

7. If you notice a red triangle in the intraoperative notes section of MPOG Case Viewer, you can hover over the area to display specific note details.



8. To the right of each measure you will find a link to the MPOG Measure Specification. Simply click 'View measure specification' as shown below to view complete measure specification details.



9. After you have reviewed failed cased for the month, you will click the acknowledgment button below, attesting that you have reviewed the month's failed cases.

Yes, I've reviewed my failed cases.

10. To earn the full five (5) points per measure, providers must review and attest to 12 feedback emails and show improvement or maintain performance above threshold for each measure. A maximum of 25 points can be earned upon completion of one 12-month period. MPOG will communicate the number of points received as well as final scores to the individual before attesting to the American Board of Anesthesiology (ABA) on the provider's behalf. Upon data submission, MPOG will request the \$150 payment from the enrolled provider.