Afternoon Breakout Session

Tony Edelman, MD, MBA
Associate Quality Improvement Director



Agenda

- Plan
- Goals
- Expected Output



Plan

- Small groups
- 2 broad categories
 - Dashboard Visualization
 - -QI Measure Design
- Facilitator for guidance

• 6 Domains

- Operational
- Ambulatory
- Regional
- Surgical Site Infections
- Sustainability
- PONV

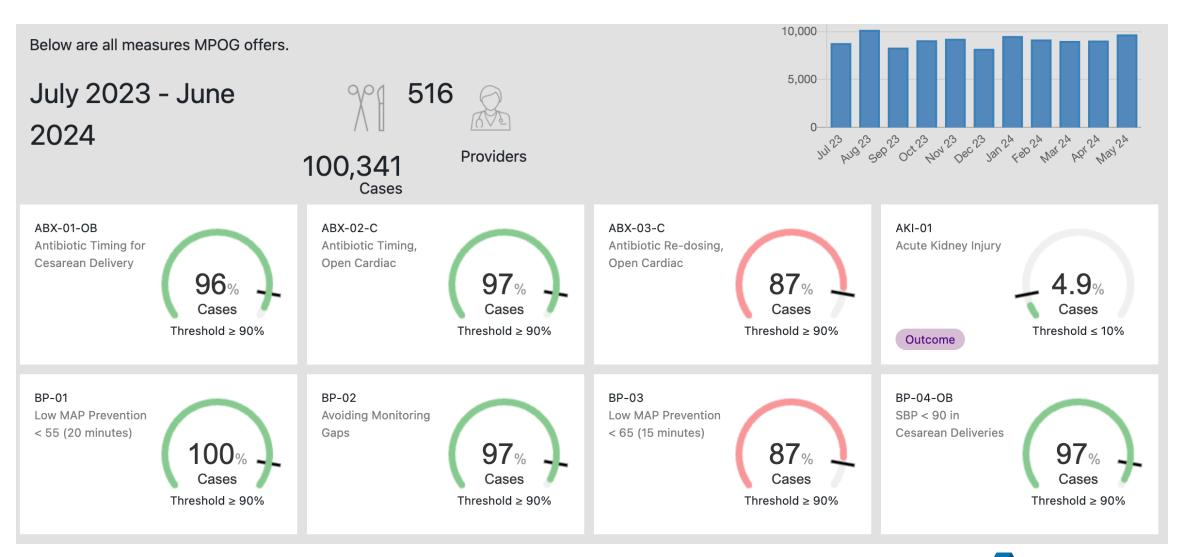


Goal

- Idea generation
- Implementation
- How can we help you?
 - Dashboard visualization



QI Dashboard





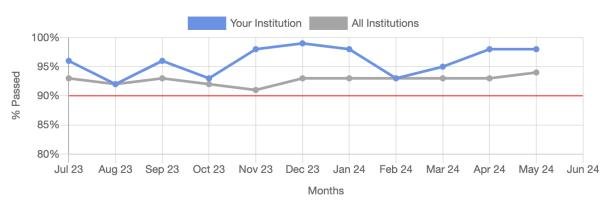
Overall Score

96% Cases Threshold: ≥ 90%

Result Counts

Result	Case Count
Passed	1,648
Flagged	68
Excluded	98,625
Total	100,341

Performance Trend



Result Reasons

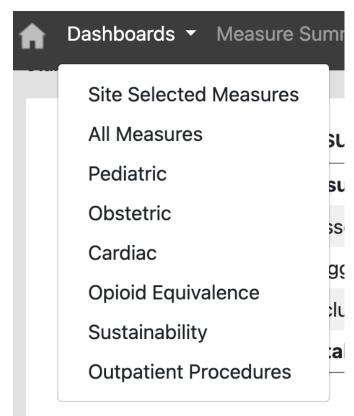
Result	Reason	Case Count
Passed	Antibiotic Administered On Time	1,648
Flagged	Antibiotic Administered Too Early	33
Flagged	Antibiotic Not Ordered / Indicated per Surgeon	15
Flagged	Incision/Procedure Start Time Documented	10
Flagged	Antibiotic Administered Too Late	6
Flagged	Antibiotic Administered On Time	4
Excluded	C-Section Case	98,187

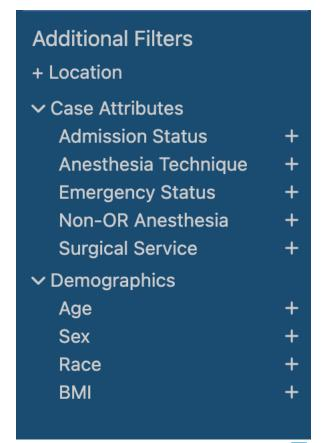
Breakdown by Location





QI Dashboard







Goal

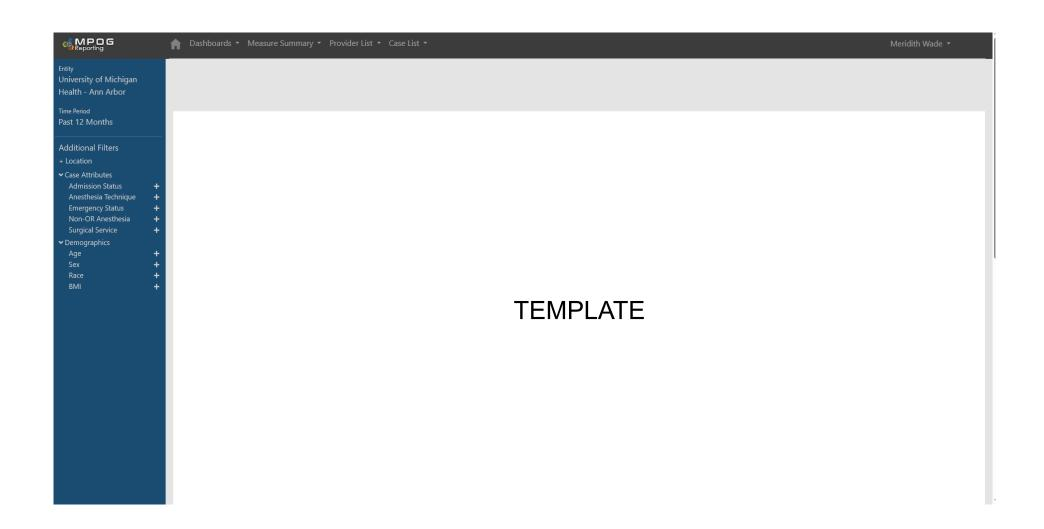
- Idea generation
- Implementation
- How can we help you?
 - Dashboard visualization changes
 - New QI Measure
- Vote



Expected Output

- Each table works separately
 - Specific domain suggestion
- Be creative and consider what your local needs are
- Identify Presenter
 - -Up to 5 min
- Facilitators
 - Facilitator to place info in PPT







MPOG QI Measure Specification

Description:

Inclusions:

Exclusions:



MPOG QI Measure Specification – Success Criteria

Success:

Threshold or Informational Only?



MPOG QI Measure Specification – Special Considerations

Measure Time Period:

Special considerations?

Provider Attribution?



Key Points Summary

- Be creative
- Consider local needs and experience
- Facilitators to help
- Be ready to present
- Vote to move forward



Thank You

Questions?



Table Assignments:

QI Measure Design

Table 1 Facilitators: Tony Edelman & Henrie Addo	Table 2 Facilitators: Douglas Colquhoun & Nicole Barrios	Table 3 Facilitator: Allison Janda & Tiffany Malenfant
Domain: Operational	Domain: Ambulatory	Domain: Regional
Jonathan Kaper - <u>Corewell</u>		
Trenton	Katherine Vitale - Trinity Livonia	Chris Wedeven - Holland
	Krassimir Denchey - Trinity	Josh Goldblatt - Henry Ford
Wendy Owens - MyMichigan	Oakland	Jackson
	Merajuddin Khan – Henry Ford	Meredith Hall - Bronson Battle
Shafeena Nurani- Corewell Troy	Macomb	Creek
	Nichole Pardo - Corewell Grosse	Aaron Wood - Corewell
Heather LaLonde - Trinity Oakland	Pointe	Farmington Hills
Jackie Goatley - University of		Charity Corpus - Corewell Royal
Michigan	Rebecca Johnson - <u>Corewell</u> West	Oak
		Brian Denton - Henry Ford West
Katherine Hubbert - Holland	Matt Price, <u>Corewell</u> Royal Oak	Bloomfield
	Terry Ellis, HF Jackson	Bryan Cohen- HF West
Rhonda <u>Marvar</u> - McLaren		Bloomfield
Konstantin Rusin - McLaren		

Dashboard Visualization

Table 4 Facilitator: Nirav Shah & David Clark	Table 5 Facilitator: Meridith Wade	Table 6 Facilitator: Kate Buehler
Domain: Surgical Site Infections	Domain: Sustainability	Domain: PONV
Tim Lozon – Henry Ford Wyandotte	Ketan Chopra - Henry Ford Detroit	Amy Pointdexter - Holland
Kathy Lee Scranton - Trinity Grand Rapids	Pam Tyler - <u>Corewell</u> Trenton	Bradford Berndt - Bronson Kalamazoo
Andrew <u>Plaska</u> – UM Health West	Mary McKinney - Corewell Taylor	Kayla Lopacki - Trinity Muskegon
Baher Boctor - <u>Corewell</u> Grosse Pointe	Rachel <u>Toonstra</u> - <u>Corewell</u> West	Ashley Agerson - Corewell West
Jill Bartolo - Sparrow	Kim Finch - Henry Ford West Bloomfield	Kathleen Collins - Trinity Livonia
Kristyn Lewandowski - <u>Corewell</u> Troy	John Lagorio - Trinity Muskegon	Jerri Heiter - Trinity Ann Arbor
Patricia Goorin - Sparrow	Carol St. Henry - Trinity Oakland CRNA	Marina Dyment - <u>Corewell</u> Wayne
Denise Schwerin - Bronson Battle Creek	Jay Jeong - MPOG	Julio Benitez – <u>MyMichigan</u> Midland
Shelley Vaughn - MPOG		Rika Khouri- BCBSM

